Journal of Organometallic Chemistry, 251 (1983) 223-225 Elsevier Sequoia S.A., Lausanne – Printed in The Netherlands

SYNTHESIS OF *N*-METHYLPHENOTELLURAZINE

JAN BERGMAN and LARS ENGMAN *

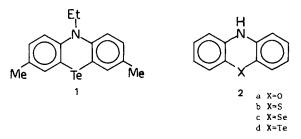
Department of Organic Chemistry, Royal Institute of Technology, S-100 44 Stockholm 70 (Sweden) (Received February 1st, 1982)

Summary

Various possible synthetic routes to the phenotellurazine system were explored. A two-step synthesis of N-methylphenotellurazine from $TeCl_4$ and 2,2'-dibromo-N-methyldiphenylamine is described.

A recent Russian communication [1], reporting the first synthesis of a phenotellurazine derivative (3,7-dimethyl-10-ethylphenotellurazine, 1) by reacting 2,2'-dilithiated 4,4'-dimethyl-*N*-ethyldiphenylamine with TeI_2 , has prompted us to disclose our studies in this area.

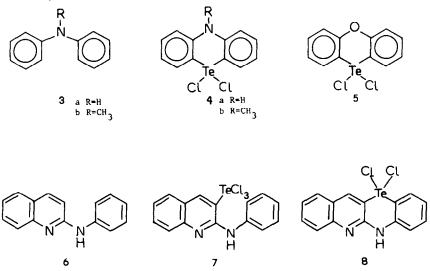
The lower homologs of phenotellurazine (2d): phenoxazine (2a), phenothiazine (2b) and phenoselenazine (2c), have all been known for a long time. However, there are no reports of the synthesis of phenotellurazine itself.



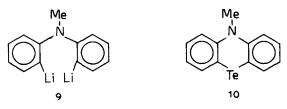
We felt that this new heterocyclic system would be interesting to examine as a donor component in charge-transfer complexes or in ion-radical salts. A number of heterocyclic organotellurium compounds based on tetratellurafulvalene and related systems has recently been designed for this purpose [2–6].

The phenoselenazine system was successfully synthesized directly from selenious chloride and diphenylamine [7,8]. In analogy with this, we tried to react both diphenylamine (3a) and N-methyldiphenylamine (3b) with tellurium tetrachloride in order to obtain the phenotellurazine-5,5-dichlorides (4); this direct approach had been used for the synthesis of phenoxatellurine-10,10-dichloride (5) from diphenyl

ether and tellurium tetrachloride [4,9]. Fusion of $TeCl_4$ with the diphenylamines, however, failed to give any of the desired products. All the reaction mixtures immediately turned deep blue, probably due to oxidation at nitrogen and subsequent radical-coupling reactions. It should however be noted that this method might be useful with less activated (e.g. N-acetylated) diphenylamines, as indicated by results obtained by Zankowska-Jasinska and Burgiel [10], who reported that melting of **6** with TeCl₄ produced 4,4-dichlorodibenzo[b,g]-4-tellura-1,8-naphthyridine (**8**) (via 7) as the hydrochloride.



For the synthesis of simple phenotellurazines we therefore turned our attention to another approach, involving the reaction of a dilithiated diphenylamine derivative with tellurium tetrachloride. This approach was used to give the phenophosphazine skeleton [11] and other similar systems. The reaction of 2,2'-dilithio-N-methyldiphenylamine (9) with tellurium tetrachloride in dry tetrahydrofuran gave the highmelting dichloride 4b in low yield (18%). Reduction with ethanolic hydrazine hydrate afforded N-methylphenotellurazine (10) as a yellow highly crystalline material, m.p. 160°C.



Experimental

2,2'-Dibromo-N-methyldiphenylamine was synthesized by a published method [11,12]. TeCl₄ was sublimed immediately before use $(200^{\circ}C/0.1 \text{ mmHg})$.

N-methylphenotellurazine (10)

2,2'-Dibromo-N-methyldiphenylamine (1.0 g, 2.9 mmol) was lithiated under N_2 in

dry THF (35 ml) at 0°C with butyllithium (3.7 ml 1.7 *M*, 6.3 mmol). After 1 h at 20°C, TeCl₄ (0.79 g, 2.9 mmol) in dry THF (10 ml) was added dropwise during 15 min, producing a greenish-yellow precipitate. After another 2 h the solvent was evaporated off and the residue was dissolved in CH₂Cl₂ (250 ml). The solution was washed with H₂O, dried, and evaporated to leave a yellowish solid, which was recrystallized from CH₃CN to give 0.20 g (18%) of the high-melting dichloride **4b** (m.p. > 270°C). The dichloride **4b** was then heated in EtOH (20 ml) with an excess of hydrazine hydrate for 2 h. Dilution with water and CH₂Cl₂-extraction, drying, evaporation, filtration through a short column (SiO₂/CH₂Cl₂) and recrystallization (light petroleum b.p. 40–60°C) afforded compound **10** as yellow needles, m.p. 160°C. Analysis: Found: C, 50.74; H, 3.67; N, 4.54. C₁₃H₁₁NTe calcd.: C, 50.56; H, 3.59; N, 4.54%. Mass spectrum (*m*/*e* rel. intensity, selected peaks) *M*⁺ 311(52), 296(6), 181(100). ¹H NMR δ (CDCl₃, Me₄Si): 3.50 (s, 3H), 6.93 (t, 2H), 7.05 (d, 2H), 7.25 (t, 2H), 7.54 (d, 2H).

Acknowledgement

Financial support by the Swedish Natural Science Research Council and Magnus Bergvalls Stiftelse is gratefully acknowledged.

References

- 1 I.D. Sadekov, G.M. Abakarov, A.D. Garnovskij and V.I. Minkin, Khim. Get. Soedin, (1982) 707.
- 2 F. Wudl and E. Aharon-Shalom, J. Am. Chem. Soc., 104 (1982) 1154.
- 3 K. Lerstrup, D. Talham, A. Bloch, T. Poehler and D. Cowan, J. Chem. Soc. Chem. Commun., (1982) 336.
- 4 D.P. Rainville, R.A. Zingaro and J.P. Ferraris, Can. J. Chem., 58 (1980) 1133.
- 5 D.O. Cowan, A. Kini, L-Y. Chiang, K. Lerstrup, T.O. Poehler and A.N. Bloch, Mol. Cryst. Liq. Cryst., 86 (1982) 1.
- 6 M.R. Detty and B.J. Murray, J. Org. Chem., 47 (1982) 1146; S.L. Bender, M.R. Detty and N.F. Haley, Tetrahedron Letters, 23 (1982) 1531.
- 7 W. Cornelius, J. Prakt. Chem. [2], 88 (1913) 398.
- 8 P. Müller, N.P. Buu-Hoï and R. Rips, J. Org. Chem., 24 (1959) 37.
- 9 H.D.K. Drew, J. Chem. Soc., (1926) 223.
- 10 W. Zankowska-Jasinska and M.M. Burgiel, Zeszyty Naukowe Uniw. Jagiellonskiego, Prace Chem., 22 (1977) 50.
- 11 G. Baum, H.A. Lloyd and C. Tamborski, J. Org. Chem., 29 (1964) 3410.
- 12 E.R.H. Jones and F.G. Mann, J. Chem. Soc., (1956) 786.